

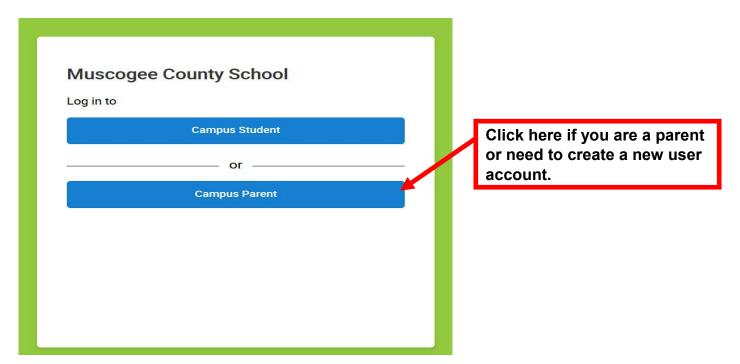
Parent Portal Activation Instructions

Muscogee County School District

Instructions for First Time Access

- 1. Go to the secure Internet address for the Parent Portal.

 https://campus.muscogee.k12.ga.us/campus/portal/parents/muscogee.jsp
- 2. This brings you to the screen below.



Muscogee County School

Parent Username

Password

Log In

Forgot Password? Forgot Username? Help

Log in to Campus Student

or

New User?

Announcements

Tuesday 04/11/2017

Parents or Guardians

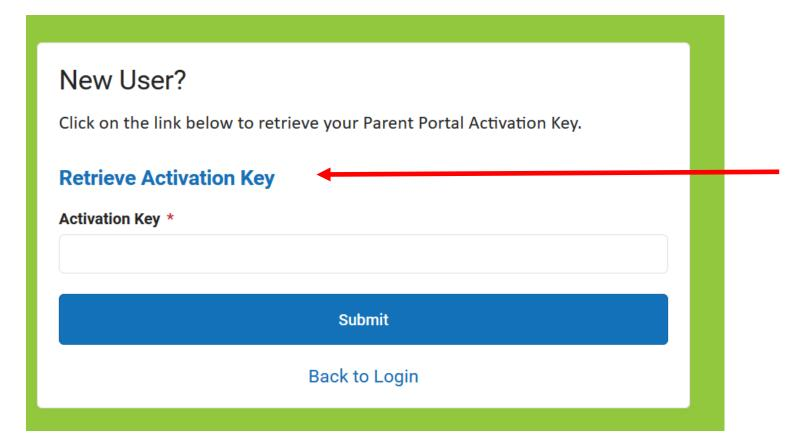
Please review the following information provided. Thank you.

Online Registration For Existing Students

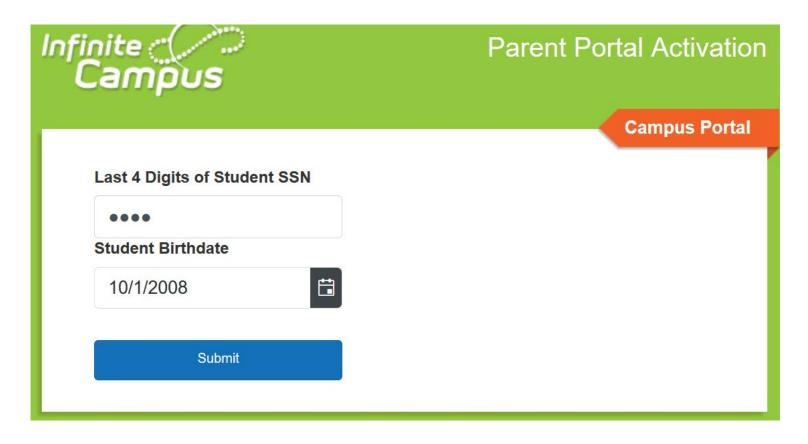
Existing Student Online Registration Process

Click here to create your portal account.

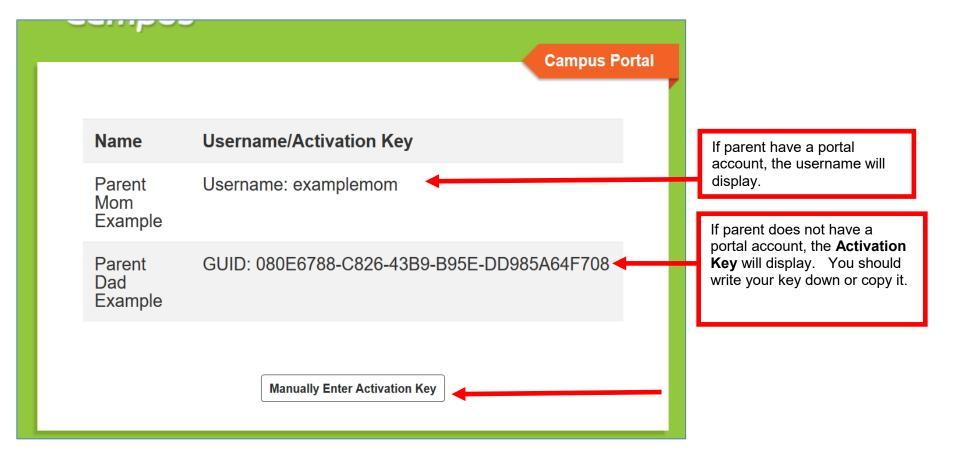
Click Retrieve Activation Key.



Enter Student's Last 4 of SSN and Student's Birthdate. Click on the Submit Button when you are done.



Write down or copy your **Activation Key**. Click **Manually Enter Activation Key** button when done.

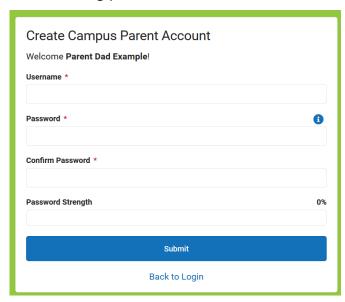


Enter or paste your **Activation Key**. Click **Submit** when you are done.

New User? Click on the link below to retrieve your Parent Portal Activation Key. Retrieve Activation Key Activation Key *
Submit
Back to Login

Username and Password Creation

- 1. Enter a **Username**. Use an alphanumeric (both letters and numbers) username.
- Enter a **Password**. Use an alphanumeric password. Passwords should be at least 6 characters and considered a strong password.



- 3. Re-enter the password in the **Confirm Password** field.
- 4. Click the **Submit** button.

This action will create the username and password.

Click **Back to Login** to enter the username and password to access the Parent Portal.

